

1. CHARGING Systems

**2. GAUGES** 

**3. RECOVERY** MACHINES

4. VACUUM PUMP SYSTEMS

5. VACUUM AND Charging Hoses

6. HOSE ADAPTERS, Valves & Parts

7. WIRELESS AND ELECTRONIC INSTRUMENTS

8. LEAK Detectors and Monitors

> 9. NEATING INSTRUMENTS



Ð

HT TH

Charging Hose .

4000psi (275 Bar) Min. burst • 800psi (55 Bi

AG.

500

า

4000psi (275 Bar) Min. burst • 800psi (55 Bar) Max. w.p.

YELLOW JACKET® Plus II TM Charging Hose • 4000psi (

0

25

800

1

80

**10. SYSTEM TOOLS** 



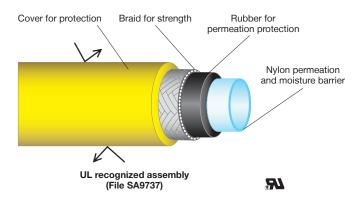
YELLOW JACKET®

**10. SYSTEM TOOLS** 

# PLUS II<sup>™</sup> HOSES

- UL recognized assemblies (File SA9737)
- The nylon permeation barrier meets SAE requirements J2196 for CFC, HCFC, HFC refrigerants
- Barrier provides improved resistance to moisture migration
   which contaminates expensive refrigerant
- 1/4" RYB PLUS II<sup>™</sup> hoses are rated for 4000 psi (276 bar) minimum burst and 800 psi (55 bar) maximum working pressure and an operating temperature of -20° to 180°F (-28.8° to 82.2°C)
- Minimum bend radius: 6" (152 mm)
- Made in the USA

### THE ANATOMY OF A HOSE



# PLUS II^ ${\ensuremath{^{\rm M}}}$ Hoses with UL assemblies available in the following configurations:

- 1/4" with 1/4" flare fittings
- 1/4" with compact ball valve end
- 1/4" with SealRight<sup>™</sup> low loss anti-blow back fitting
- 1/4" for 5/16" flare (1/2 20 thread) service ports for R-410A
- 1/4" with FlexFlow<sup>™</sup> valve

# A2L HOSES FOR LEFT-HANDED REFRIGERANT TANKS R-32/454B



- Conversion adapters from ¼" Female SAE flare LEFT-HANDED (LH) x ¼" Female SAE flare right-handed for A2L refrigerants
- Easily identified by double ring on tightening knurl for LH connection
- The moisture barrier provides improved resistance to moisture migration which contaminates expensive refrigerants



- 1/4" PLUS II<sup>™</sup> hoses are rated for 4000 psi (276 bar) minimum burst, 800 psi (55 bar) maximum working pressure and an operating temperature of -20° to 180°F (-28.8° to 82.2°C)
- UL recognized hose assemblies (File SA9737)
- Nylon permeation barrier meets SAE requirements J2196 for CFC, HCFC and HFC refrigerants
- Minimum bend radius: 6" (152 mm)
- Made in the USA

UPC #	Description
30260	Yellow PLUS II <sup>™</sup> Hose, 60" ¼" LH to ¼" RH, 45°
30460	Yellow PLUS II <sup>™</sup> Hose, 60" ¼" LH to ¼" RH, 45° w/Ball Valve
30660	Yellow PLUS II <sup>™</sup> Hose, 60" ¼" LH to ¼" RH, 90°
Sec. 101 1	daptors in Section 6

See A2L Adapters	s in Section 6
------------------	----------------

PLUS II <sup>™</sup> hose - standard 1/4" flare fittings				
Length	Yellow	Blue	Red	3 pak*
12"	21012	21212	21612	-
24"	21024	21224	21624	-
36"	21036	21236	21636	21983
48'	21048	21248	21648	21984
60"	21060	21260	21660	21985
72"	21072	21272	21672	21986
96"	21096	21296	21696	21988
10'	21110	21310	21710	-
12'	21112	21312	21712	-
25'	21125	21325	21725	-
50'	21150	21350	21750	-
75'	21175	21375	21775	-
100'	21200	21399	21799	-
Multi-length				21982 two 36", one 60"
				21981 two 36", one 72"

\* 3 pak includes a red, yellow and blue hose.

Replacement parts		
UPC#	Description	
19020	Replacement gasket (10 pak)	
19302	Adjust-a-Valve <sup>™</sup> opener (10 pak)	

ญ่

4. VACUUM PUMP SYSTEMS

5. VAGUUM AN CHARGING HOS

7. WIRELESS AND Electronic Instruments

8. LEAK Detectors and Monitors

### PLUS II<sup>™</sup> 1/4" HOSE With compact ball valve end



### UL recognized assemblies (File SA9737)

Yellow

29036

29048

29060

29072

29096

29110

29112

29125

29150

29175

Blue

29236

29248

29260

29272

29296

29310

29312

29325

29350

29375

Red

29636

29648

29660

29672

29696

29710

29712

29725

29750

29775

Compact ball valve end

Length

36

48'

60"

72"

96'

10'

12

25

50

75

### **Designed for R-410A**

- Metal handle at end of hose fits tight areas and traps all the gas
- Full flow valve
- Uses standard gasket and valve opener
- Made in the USA

Black

29595

\_

\_

-

\_

\_

### PLUS II<sup>™</sup> 1/4" HOSE With FlexFlow<sup>™</sup> valve



### UL recognized assemblies (File SA9737)

Length

36

48'

60'

72'

96

10

12

25

50

75

100

UPC#

19020

19302

Length

12"

24" 36' 48' 60" 72'

96'

10' 12' 25' 50' 75' 100'

FlexFlow<sup>™</sup> valve 8<sup>"</sup> from angle end

Blue

25236

25248

25260

25272

25296

25310

25312

25325

25350

25375

25399

Blue

22212

Yellow

25036

25048

25060

25072

25096

25110

25112

25125

25150

25175

25199

Description

45° SealRight fitting at one end

Yellow

22012

Replacement gasket (10 pak)

Adjust-a-Valve<sup>™</sup> opener (10 pak)

**Replacement parts** 

Valve handle position
shows when valve is
opened or closed

· Metal handle and smaller ergonomic valve with zero restriction for maximum flow

**Designed for** 

**R-410A** 

- Flexible length of hose between valve and fitting makes access to tight areas easier
- Made in the USA

3 pak

25983

25984

25985

25986

25988

3 pak

Red

25636

25648

25660

25672

25696

25710

25712

25725

25750

25775

25799

Red

22612

<

**3. RECOVERY** MACHINES

SYSTEMS PUMP

# 7. WIRELESS AND ELECTRONIC INSTRUMENTS

DETECTORS AND MONITORS 8. LEAK



100'	29199	29399	29799	-	-
Replace	ment parts				
UPC#	Descriptio	on			
19020	Replacemer	nt gasket (10	) pak)		
19302	Adjust-a-Va	lve™ opener	(10 pak)		

### PLUS II<sup>™</sup> 1/4" HOSE With SealRight<sup>™</sup> low loss anti-blow back fitting



UL recognized assemblies (File SA9737)

### **Designed for R-410A**

- Low loss anti-blow back SealRight<sup>™</sup> fitting immediately traps refrigerant in the hose when disconnected, helping meet non-venting regulations and prevent finger burns
- · 45° end for easy installation in tight areas
- · Gaskets resist deterioration from existing CFC, HCFC and HFC refrigerants and oils
- Available with SealRight<sup>™</sup> fittings on both ends
- Made in the USA

22024	22224	22624	-
22036	22236	22636	22983
22048	22248	22648	22984
22060	22260	22660	22985
22072	22272	22672	22986
22096	22296	22696	22988
22110	22310	22710	-
22112	22312	22712	-
22125	22325	22725	-
22150	22350	22750	-
22175	22375	22775	-
22200	22399	22799	-
Aulti-length	3 nak		

UPC#	Multi-length 3 pak
22981	Two 36" RB, one 72" Y
22982	Two 36" RB, one 60" Y

Replacement parts			
UPC#	Description		
19020	1/4" and 5/16" Replacement gasket (10 pak)		
19037	SealRight <sup>™</sup> O-ring (10 pak)		
19038	Plug and gasket		
19039	Nut and clip		
19040	SealRight repair kit with valve, gasket, plug, spring and two O-rings		
19041	Complete kit includes 19038, 19039 and 19040		

Ņ

GAUGES

3 pak

29983

29984

29985

29986

29988

# **PLUS II<sup>™</sup> 1/4<sup>™</sup> HOSE** For 5/16<sup>™</sup> flare (1/2 – 20 thread) service ports for R-410A



- UL recognized assemblies (File SA9737)
- Available with standard fittings or compact ball valve
- Compatible with both POE and PVE oils
- Made in the USA

# **PLUS II**<sup>m</sup> hose with 1/4" (7/16 – 20) Female flare on manifold connection and 5/16" (1/2 – 20) Female flare angled on service end

	d fit				
Length		Yellow	Blue	Red	
36"		21403	21423	21463	
60"		21405	21425	21465	
72"		21406	21426	21466	
For use with R-410A tanks with 1/4" fittings *Yellow <i>PLUS II</i> " hose with standard 1/4" (7/16 – 20) flare fittings					
Length	3 pak				
36"	21	483 (21036*, 21	423, 21463)		
60"	21	485 (21060*, 21	425, 21465)		
72"	21	486 (21072*, 21	426, 21466)		
PLUS II	' ho	se with 5/16"	(1/2 - 20) Fem	ale flare on m	anifold
Standar			– 20) Female fl	are angled on	service en
Length		Yellow	Blue	Red	3 pak
36"		21503	21523	21563	21583
60"		21505	21525	21565	21585
72"		21506	21526	21566	21586
PLUS II"	' ho	se with comp	act ball valve	(1/4" x 5/16")	)
Length		Yellow	Blue	Red	
				29463	
36"		29403	29423	29463	
		29403 29405	29423 29425	29463 29465	
36"					
36" 60" 72" For use v		29405 29406 1 <b>R-410A tan</b> l	29425 29426 ks with 1/4" fit	29465 29466 ttings	
36" 60" 72" For use v		29405 29406 1 <b>R-410A tan</b> l	29425 29426	29465 29466 ttings	lve fittings
36" 60" 72" For use v	LUS	29405 29406 1 <b>R-410A tan</b> l	29425 29426 ks with 1/4" fit	29465 29466 ttings	alve fittings
36" 60" 72" For use y *Yellow P	LUS 3	29405 29406 n R-410A tanl	29425 29426 ks with 1/4" fit 1/4" (7/16 – 20) o	29465 29466 ttings	alve fittings
36" 60" 72" For use y *Yellow P Length	LUS 3 29	29405 29406 n R-410A tanl // <sup>™</sup> hose with pak	29425 29426 ks with 1/4" fit 1/4" (7/16 – 20) o 4423, 29463)	29465 29466 ttings	Ive fittings
36" 60" 72" For use P Yellow P Length 36"	<b>LUS</b> 3 29 29	29405 29406 n R-410A tanl // <sup>™</sup> hose with pak 483 (29036*, 29	29425 29426 ks with 1/4" fit 1/4" (7/16 – 20) of 1423, 29463) 1425, 29465)	29465 29466 ttings	alve fittings
36" 60" 72" For use y *Yellow P Length 36" 60" 72"	<b>3</b> 29 29 29	29405 29406 n R-410A tanl // <sup>/*</sup> hose with pak 483 (29036*, 29 485 (29060*, 29 486 (29072*, 29	29425 29426 ks with 1/4" fit 1/4" (7/16 – 20) of 1423, 29463) 1425, 29465)	29465 29466 ttings compact ball va	alve fittings
36" 60" 72" For use y *Yellow P Length 36" 60" 72"	<b>3</b> 29 29 29	29405 29406 n R-410A tanl // <sup>/*</sup> hose with pak 483 (29036*, 29 485 (29060*, 29 486 (29072*, 29	29425 29426 ks with 1/4" fit 1/4" (7/16 – 20) o 0423, 29463) 0425, 29465) 0426, 29466)	29465 29466 ttings compact ball va	alve fittings
36" 60" 72" For use Y *Yellow P Length 36" 60" 72" Compac	<b>3</b> 29 29 29	29405 29406 <b>R-410A tanl</b> <i>II</i> <sup>**</sup> hose with pak 483 (29036*, 29 485 (29060*, 29 486 (29072*, 29 all valve (RYE	29425 29426 ks with 1/4" fii 1/4" (7/16 – 20) of 423, 29463) 4423, 29465) 4426, 29466) 5/16" x 5/16"	29465 29466 ttings compact ball va	
36" 60" 72" For use y *Yellow P Length 36" 60" 72" Compac Length	<b>3</b> 29 29 29	29405 29406 <b>R-410A tanl</b> <i>II</i> <sup>**</sup> hose with <b>pak</b> 483 (29036*, 29 485 (29060*, 29 486 (29072*, 29 <b>all valve (RYE</b> <b>Yellow</b>	29425 29426 ks with 1/4" fit 1/4" (7/16 – 20) d 423, 29463) 425, 29465) 426, 29466) 5/16" x 5/16" Blue	29465 29466 ttings compact ball va	3 pak
36" 60" 72" For use y *Yellow P Length 36" 60" 72" Compac Length 36"	<b>3</b> 29 29 29	29405 29406 <b>R-410A tanl</b> <i>II</i> " hose with pak 483 (29036*, 29 485 (29060*, 29 486 (29072*, 29 all valve (RYE Yellow 29003	29425 29426 ks with 1/4" fit 1/4" (7/16 – 20) d 423, 29463) 425, 29465) 426, 29466) 5/16" x 5/16" Blue 29203	29465 29466 ttings compact ball va <b>Red</b> 29603	<b>3 pak</b> 29993
36" 60" 72" For use y *Yellow P Length 36" 60" Compac Length 36" 60"	29 29 29 29	29405 29406 <b>R-410A tank</b> //" hose with pak 483 (29036*, 29 485 (29060*, 29 486 (29072*, 29 all valve (RYB Yellow 29003 29005 29006	29425 29426 ks with 1/4" fit 1/4" (7/16 – 20) d 423, 29463) 425, 29465) 426, 29466) 5/16" x 5/16" Blue 29203 29205	29465 29466 ttings compact ball va <b>Red</b> 29603 29605	<b>3 pak</b> 29993 29995
36" 60" 72" For use Y Yellow P Length 36" 60" 72" Compac Length 36" 60" 72"	LUS 3   29 29 29 29 29 29 29 29	29405 29406 <b>R-410A tank</b> //" hose with pak 483 (29036*, 29 485 (29060*, 29 486 (29072*, 29 all valve (RYB Yellow 29003 29005 29006	29425 29426 ks with 1/4" fit 1/4" (7/16 – 20) d 423, 29463) 425, 29465) 426, 29466) 5/16" x 5/16" Blue 29203 29205	29465 29466 ttings compact ball va <b>Red</b> 29603 29605	<b>3 pak</b> 29993 29995
36" 60" 72" For use 1 *Yellow <i>P</i> Length 36" 60" 72" Compac Length 36" 60" 72" Replace	29 29 29 29 t ba	29405 29406 <b>n R-410A tanl</b> //"" hose with pak 483 (29036*, 29 485 (29060*, 29 486 (29072*, 29 all valve (RYE Yellow 29003 29005 29006 <b>nt parts</b> escription	29425 29426 ks with 1/4" fit 1/4" (7/16 – 20) d 423, 29463) 425, 29465) 426, 29466) 5/16" x 5/16" Blue 29203 29205	29465 29466 ttings compact ball va <b>Red</b> 29603 29605 29606	<b>3 pak</b> 29993 29995

### 9" FlexFlow<sup>™</sup> AND LOW LOSS ADAPTER HOSES



### UL recognized assemblies (File SA9737) (Valves SA10088) (except 25802 and 26002)

Designed for R-410A

- Easy retrofit of existing PLUS II<sup>™</sup> hoses with ball valve capabilities
- Flexible hose between valve and fitting for handling in tight areas
- Operating temperature -20° to 180°F (-28.8° to 82.2°C)\*/\*\*
- 800 psi working pressure\*\*\*
- Minimum bend radius: 8" (203 mm)
- Made in the USA

Compact ball valve assemblies		
UPC#	Description	
29001	1/4" Yellow ball valve adapter	
29201	1/4" Blue ball valve adapter	
29601	1/4" Red ball valve adapter	
29980	29001, 29201, 29601 (3 pak)	
93843	1/4" Compact ball valve – 45°	
93842	1/4" Compact ball valve – 45° (3 pak)	

FlexFlow	FlexFlow <sup>™</sup> assemblies						
UPC#	Description						
29011	1/4" to 5/16" Yellow FlexFlow <sup>™</sup> adapter NEW!						
29211	1/4" to 5/16" Blue FlexFlow <sup>™</sup> adapter NEW!						
29611	1/4" to 5/16" Red FlexFlow <sup>™</sup> adapter NEW!						
25002	1/4" Yellow FlexFlow <sup>™</sup> adapter						
25202	1/4" Blue FlexFlow <sup>™</sup> adapter						
25602	1/4" Red FlexFlow <sup>™</sup> adapter						
25980	25002, 25202, 25602 (3 pak)						
25802	1/4" Heavy duty FlexFlow <sup>™</sup> adapter*						
26002	3/8" Heavy duty FlexFlow <sup>™</sup> adapter*/***						
26202	Yellow standard "B" FlexFlow <sup>™</sup> adapter**/***						
27002	Acme 1/2" Yellow FlexFlow <sup>™</sup> adapter						
19095	Set of 2 handles and screws						

\*25802 and 26002: Operating temperature -22° to 176°F (-30° to 80°C)

\*\*26202: Operating temperature -20° to 200°F (-28.8° to 93.3°C)

\*\*\*26002 and 26202: 3000 psi (207 bar) burst and 600 psi (41 bar) working pressures

Replacement parts						
UPC#	Description					
19011	3/8" Replacement gasket (10 pak)					
19020	1/4" Replacement gasket (10 pak)					
19302	Adjust-a-Valve <sup>™</sup> opener (10 pak)					
Underwriters Laboratories Inc. Registered Component Mark – applies to all standard 1/4" PLUS II" and 1/4" RYB FlexFlow" hoses						

**2. GAUGES** 

7. WIRELESS AND Electronic INSTRUMENTS

8. LEAK Detectors and Monitors



# PLUS II<sup>™</sup> 3/8" "B" CHARGING HOSE



**Designed for R-410A** 

PLUS II<sup>™</sup> features in a larger volume hose for fast, high vacuum or charging.

- 3000 psi (207 bar) minimum burst, 600 psi (41 bar) maximum working pressure
- Operating temperature -20° to 180°F (-28.8° to 82.2°C)
- Minimum bend radius: 6" (152 mm)
- Large selection of fittings available
- Made in the USA

### **Replacement parts**

UPC# Description

19011 3/8" Replacement gasket (10 pak)

		Common s	elections		Other selections					
1 11.	;	3/8" Str. fl. )	c 3/8" Str. fl.		3/8" fl. x	3/8"	Str. fl. x 3/8	" 45°	3/8" Str. fl.	1/4" Str. fl.
Length	Yell	ow	Blue	Red	FlexFlow	Yellow	Blue	Red	x 3/8" 90°	x 1/4" 45°
36"	14536	B36	27836	28036	26236	18136	28236	28436	20036	20436
48"	14548	B48	27848	28048	26248	18148	28248	28448	20048	20448
60"	14560	B60	27860	28060	26260	18160	28260	28460	20060	20460
72"	14572	B72	27872	28072	26272	18172	28272	28472	20072	20472
96"	14596	B96	27896	28096	26296	18196	28296	28496	20096	20496
10'	14610	B120	27910	28110	26310	18210	28310	28510	20110	20510
12'	14612	B144	27912	28112	26312	18212	28312	28512	20112	20512
25'	14625	B300	27925	28125	26325	18225	28325	28525	20125	20525
50'	14650	B600	27950	28150	26350	18250	28350	28550	20150	20550
75'	14675	B900	27975	28175	26375	18275	28375	28575	20175	20575
100'	14699	B1200	27999	28199	26399	18299	28399	28599	20199	20599



# PLUS II<sup>™</sup> 1/4" HEAVY DUTY CHARGING HOSE

Heavy duty construction for substantially increased service life.

### • Flexibility for all-weather easy handling

- Pulls 75 micron vacuum or better on 36" hose
- 4000 psi (276 bar) minimum burst, 800 psi (55 bar) maximum working pressure
- Operating temperature -22° to 176°F (- 30° to 80°C)
- Minimum bend radius: 6" (152 mm)
- Made in the USA

Replacement parts					
UPC#	Description				
19020	Replacement gasket (10 pak)				
19302	Adjust-a-Valve <sup>™</sup> opener (10 pak)				

		Con	nmon selections		Other se	elections		
Length	th HCA hose Str. x angle		Hose with FlexFlow <sup>™</sup>	Hose with ball valve	HCL hos	e Str. x 90°	HCS hose	e Str. x Str.
12"	15012	HCA-12"	-	-	15212	HCL-12"	15412	HCS-12"
24"	15024	HCA-24"	-	-	15224	HCL-24"	15424	HCS-24"
36"	15036	HCA-36"	25836	29836	15236	HCL-36"	15436	HCS-36"
48"	15048	HCA-48"	25848	29848	15248	HCL-48"	15448	HCS-48"
60"	15060	HCA-60"	25860	29860	15260	HCL-60"	15460	HCS-60"
72"	15072	HCA-72"	25872	29872	15272	HCL-72"	15472	HCS-72"
96"	15096	HCA-96"	25896	29896	15296	HCL-96"	15496	HCS-96"
10'	15110	HCA-120"	25910	29910				
12'	15112	HCA-144"	25912	29912				
25'	15125	HCA-300"	25925	29925	Black only. Longer lengths available. Please specify.			
50'	15150	HCA-600"	25950	29950				
75'	15175	HCA-900"	25975	29975			. ,	
100'	15199	HCA-1200"	25999	29999				

**1. CHARGING SYSTEMS** 

2. GAUGES

INSTRUMENTS **9. HEATING** 

## PLUS II<sup>™</sup> 3/8" HEAVY DUTY COMBINATION CHARGING/VACUUM HOSE

Pulls a vacuum much faster than the 1/4" hose.

- Operating temperature -22° to 176°F (- 30° to 80°C)
- 3000 psi (207 bar) minimum burst, 600 psi (41 bar) maximum working pressure
- Minimum bend radius: 8" (203 mm)
- Vacuum rated to 20 microns

### Made in the USA

### Replacement parts

 UPC#
 Description

 19020
 1/4" Replacement gasket (10 pak)

 19011
 3/8" Replacement gasket (10 pak)

 19302
 Adjust-a-Valve" opener (10 pak)



	Com	mon select	tions	Other selections					
Length		Str. fl. Str. fl.	3/8" Str. fl. x FlexFlow™	3/8" fl. x 3/8" 45°	3/8" fl. x 3/8" 90°	3/8" fl.	x 1/4" 45°	1/4" fl. x 1/4" 45°	
36"	15636	BC-36"	26036	19636	19836	16236	BCA-36"	20236	
48"	15648	BC-48"	26048	19648	19848	16248	BCA-48"	20248	
60"	15660	BC-60"	26060	19660	19860	16260	BCA-60"	20260	
72"	15672	BC-72"	26072	19672	19872	16272	BCA-72"	20272	
96"	15696	BC-96"	26096	19696	19896	16296	BCA-96"	20296	
10'	15710	BC-120"	26110	19710	19910			20310	
12'	15712	BC-144"	26112	19712	19912		r lengths	20312	
25'	15725	BC-300"	26125	19725	19925		le. Please	20325	
50'	15750	BC-600"	26150	19750	19950	specify. Longer than 8' not recommended for evacuation.		20350	
75'	15775	BC-900"	26175	19775	19975			20375	
100'	15799	BC-1200"	26199	19799	19999			20399	

### PLUS II<sup>™</sup> 1/2" AND 5/8" HEAVY DUTY COMBINATION CHARGING/ VACUUM HOSE

Heavy duty construction with PLUS II<sup>TM</sup> barrier technology reduces permeation and vacuum loss. Large I.D. reduces vacuum time substantially over 1/4" or 3/8" hose.

- Pull a more complete vacuum
- Faster refrigerant transfer
- Faster charging on large systems
- 3000 psi (207 bar) minimum burst, 600 psi (41 bar) maximum working pressure
- Operating temperature -22° to 176°F (-30° to 80°C)
- Other fittings available on request
- Minimum bend radius: 10" (254 mm)
- Vacuum rated to 20 microns
- Made in the USA



Replacement parts				
UPC#	Description			
19015	1/2" and 5/8" Replacement gaskets			
19020	1/4" Replacement gasket (10 pak)			
19011	3/8" Replacement gasket (10 pak)			
19302	Adjust-a-Valve™ opener (10 pak)			

	Common selections					Other selections				
Length	"C" 1/ x 1/2		"D" 5 x 5/	/8" fl. 8" fl.	"CA" angle end		"DA" angle end		1/2" fl. x 3/8" fl.	3/8" fl. x 3/8" fl.
36"	15836	C-36"	16036	D-36"	16436	CA-36	16636	DA-36	19236	20636
48"	15848	C-48"	16048	D-48"	16448	CA-48	16648	DA-48	19248	20648
60"	15860	C-60"	16060	D-60"	16460	CA-60	16660	DA-60	19260	20660
72"	15872	C-72"	16072	D-72"	16472	CA-72	16672	DA-72	19272	20672
96"	15896	C-96"	16096	D-96"	16496	CA-96	16696	DA-96	19296	20696
10'	15910	C-120"	16110	D-120"					19310	20710
12'	15912	C-144"	16112	D-144"			Ill to 20 mic		19312	20712
25'	15925	C-300"	16125	D-300"	and lower. Hoses longer than 8' not recommended for evacuation.			19325	20725	
50'	15950	C-600"	16150	D-600"	recor	mmended	for evacuat	ion.	19350	20750

Black only. Longer lengths available. Specify type, length and fitting combination.

ิณ่

7. WIRELESS AND

ELECTRONIC

**SYSTEM TOOLS** 

<u>o</u>

# **10. SYSTEM TOOLS**

## PLUS II<sup>™</sup> 3/4" HEAVY **DUTY CHARGING HOSE**



Large 3/4" I.D. designed to save time in charging or evacuation of centrifugals and other large systems.

- · Constructed for heavy duty use with most refrigerants
- 3000 psi (206 bar) minimum burst, 600 psi (41 bar) maximum working pressure
- Available with steel 3/4" Female, 3/4" Male flares, 3/4" Male pipe or hex fittings
- Operating temperature -20° to 200°F (-28.8° to 93.3°C)
- Minimum bend radius: 12" (305 mm)
- Not for use with NH<sub>3</sub>

Length	3/4" 3/4" "O" rin	fl. –	3/4" hex x 3/4" hex copper gasket seal				
12"	18412	E-12"	20812				
24"	18424	E-24"	20824				
36"	18436	E-36"	20836				
48"	18448	E-48"	20848				
60"	18460	E-60"	20860				
72"	18472	E-72"	20872				
96"	18496	E-96"	20896				
10'	18510	E-120"	20910				
12'	18512	E-144"	20912				
25'	18525	E-300"	20925				
50'	18550	E-600"	20950				
Replacement parts							
UPC#	Descr	Description					
19012	3/4" "C	3/4" "O" ring					

### **AUTOMOTIVE MANIFOLD HOSES** FOR R-134A SYSTEMS



These 1/4" hoses combine PLUS II™ hose with 1/2" Acme fittings to meet SAE requirements. You get PLUS II<sup>™</sup> double barrier protection in a hose manufactured specifically for automotive applications. Fitting threads are 1/2" Acme Female and 14 mm Male fittings.

	MADE IN THE USA
--	--------------------

Color	Yellow	Blue	Red	3 pak
Length	Straight Acme QC x 45° Acme SealRight <sup>™</sup>	1/2" fe. Acme x 14 mm	1/2" fe. Acme x 14 mm	
60"	27460	27260	27660	27102
72"	27472	27272	27672	27101
96"	27496	27296	27696	27104
10'	27510	27310	27710	27103



### **AUTOMOTIVE CHARGING MANIFOLD AND HOSES FOR 1234YF SYSTEMS**

Charging manifold and hoses designed specifically for 1234yf. Manifold body made of lightweight forged aluminum alloy for handling ease and the durability and reliability required for repeated use.

MADE IN THE USA

Color	Yellow	Blue	Red				
Length	3/16" hose (12 mm barb x 45 $^{\circ}$ QC)	3/16" hose (12 mn	n x 12 mm barb)				
36"	17803	17823	17863				
48"	17804	17824	17864				
60"	17805	17825	17865				
72"	17806	17826	17866				
96"	17808	17828	17868				
120"	17810	17830	17870				
144"	17812	17832	17872				
180"	17815	17835	17875				
1234yf Test & Charging Manifold							
49849	TITAN <sup>®</sup> 2-Valve Manifold with 72" PLUS II™ SAE RYB hoses with couplers, R/B						

MADE IN

THE USA

gauges, bar/psi/kPa, R1234yf, °F

# SPECIAL 1/4" PLUS II<sup>™</sup> CHARGING HOSES

MADE IN THE USA

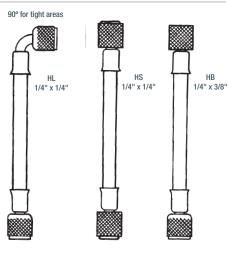
YELLOW JACKET® 1/4" yellow charging hoses with special fittings include straight, 3/8" and 90° fittings. Red and blue hoses also available.

1/4" fl. x 1	/4" 90° fl.	1/4" fl. x	1/4" fl.	1/4" fl. x	3/8" fl.
12036	HL36	13036	HS36	14036	HB36
12048	HL48	13048	HS48	14048	HB48
12060	HL60	13060	HS60	14060	HB60
12072	HL72	13072	HS72	14072	HB72
	12036 12048 12060	12048 HL48 12060 HL60	12036         HL36         13036           12048         HL48         13048           12060         HL60         13060	12036         HL36         13036         HS36           12048         HL48         13048         HS48           12060         HL60         13060         HS60	12036         HL36         13036         HS36         14036           12048         HL48         13048         HS48         14048           12060         HL60         13060         HS60         14060

Longer lengths available. Please specify.

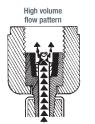
59655 3/4" Copper gasket

Replace	Replacement parts				
UPC#	Description/Quantity				
19010	1/4" Gasket (6 pak) and valve depressor (3 pak)				
19020	Replacement gasket (10 pak)				
19302	Adjust-a-Valve <sup>™</sup> opener (10 pak)				



## **HOSE COMPARISON CHART**

1/4" Flexible hoses	3/8" Flexible hoses	1/2" and 5/8" Flexible hoses
Easily connects to 1/4" Male flare access fitting on system	Evacuates and charges faster than 1/4" hose	Evacuates and charges faster than 1/4" hose
		Allows you to pull a deeper vacuum
		More efficient job of removing moistur and contaminants from the system
PLUS II <sup>™</sup> 1/4" Charging hose (SealRight, <sup>™</sup> FlexFlow and ball valve ends)	PLUS II <sup>™</sup> 3/8" Charging hose	PLUS II <sup>™</sup> 1/2" and 5/8" Charging hose
Adjust-a-Valve <sup>™</sup> valve core depressor easily opens all out-of-tolerance Schrader valves (SealRight hoses offer different technology)	PLUS II <sup>™</sup> hoses with double barrier protection	PLUS II <sup>™</sup> hoses with double barrier protection
$PLUS  II^{\text{\tiny TM}}$ hoses offer double barrier protection		Large I.D. reduces vacuum time substantially over 1/4" or 3/8" hose
Nylon layer for permeation, braid for strength, and outer cover for protection		Faster refrigerant transfer and faster charging on large systems
Fully UL recognized assemblies (File SA9737)		Wide selection of fittings are available
Temp: -20° to 180°F (-28.8° to 82.2°C)	Temp: -20° to 180°F (-28.8° to 82.2°C)	<b>Temp:</b> -22° to 176°F (-30° to 80°C)
Burst: 4000 psi (276 bar) minimum	Burst: 3000 psi (207 bar) minimum	Burst: 3000 psi (207 bar) minimum
<b>Working:</b> 800 psi (55 bar) maximum	<b>Working:</b> 600 psi (41 bar) maximum	<b>Working:</b> 600 psi (41 bar) maximum
Safety factor: 5 to 1	Safety factor: 5 to 1	Safety factor: 5 to 1
Available lengths: 12 inches to 100 feet	Available lengths: 12 inches to 100 feet	Available lengths: 12 inches to 100 feet



### The **Adjust-a-Valve**<sup>™</sup> valve core depressor easily opens out-of-tolerance Schrader valves. Simply adjust height with needle nose pliers. Designed for repeat usage; replacement is convenient.

### Inspect your hoses on a regular basis.

Since 1964, YELLOW JACKET<sup>®</sup> 1/4" charging hoses have "year of manufacture" coded or listed on the rim of the nut. Prior to 2006, a series of I's, X's, O's, A's, B's or C's indicated the year. Since mid-2006, the actual year of manufacture has been used. *If your hoses are more than five years old, we recommend that you replace them.* 

Fittings available <i>PLUS II</i> <sup>™</sup> hoses			
Туре	Str.	45°	90°
1/8" Female flare			
3/16" Female flare			
1/4" Female flare			
1/4" Female SealRight™			
3/8" Female flare			
5/16" Female flare			
1/4" Male flare			
1/8" NPT Male			
1/4" NPT Male			
1/2" Female Acme			
14 mm Male			
Not all hose and fitting combinations are listed in this catalog. As	k for specifics		

6	1964	4 BBBB	1997
0			
1	1970	3 BBB	1998
6	1971	2 BB	1999
11	1976	1 B	2000
6 XXXXXX	1977	6 CCCCCC	2001
1 X	1982	5 CCCCC	2002
6 000000	1983	4 CCCC	2003
10	1988	3 CCC	2004
6 AAAAAA	1989	2 CC	2005
1 A	1994	1 C or 2006	2006
6 BBBBBB	1995	2007	2007
5 BBBBB	1996	All after 2007 are stamped v	vith year of mfg.

Ounces of liquid held per foot of hose at 80° F								
Hose type	R-22	R-134a	R-404A	R-407C	R-410A			
1/4" <i>PLUS II</i> ™	0.33	0.33	0.29	0.31	0.29			
1/4" Heavy duty	0.31	0.32	0.27	0.30	0.28			
3/8" <i>PLUS II</i> ™	0.77	0.78	0.67	0.73	0.68			
3/8" Heavy duty	0.77	0.78	0.67	0.73	0.68			
1/2" Heavy duty	1.68	1.70	1.47	1.60	1.49			
3/4" Heavy duty	3.53	3.58	3.09	3.37	3.13			

### **AMMONIA CHARGING HOSE**



Designed with steel quick couplers at both ends. Features include:

- Regular CH20 gaskets for 1/4" hoses (19010, 19020). CH11 gaskets for 3/8" hoses (19011)
- 1/4" and 3/8" 2500 psi (172 bar) minimum burst, 500 psi (34 bar) maximum working pressure
- 1/4" operating temperature -20° to 176°F (-28.8° to 80°C) and minimum bend radius: 6" (152 mm)
- 3/8" operating temperature -22° to 176°F (-30° to 80°C) and minimum bend radius: 8" (203 mm)
- Made in the USA

1/4"	Str. fl. x 1/4" 45°	Str. fl. x 1/4" 45° 3/8" Str. fl. both ends						
UPC#	Part#	Length	UPC#	Part#				
16848	NHA-48"	48"	19448	NBC-48"				
16872	NHA-72"	72"	19472	NBC-72"				
16896	NHA-96"	96"	19496	NBC-96"				
16910	NHA-120"	10'	19510	NBC-120"				
16912	NHA-144"	12'	19512	NBC-144"				
Steel ha	Steel half union ammonia fittings							
UPC#	Description							
16801	1/4" Male fl. x 1/4" NPT Male Str.							
16802	1/4" Male fl. x 1/4'	' NPT Male 90°						

16803 3/8" Male fl. x 1/4" NPT Male

NH<sub>3</sub> manifold on page 23.

### **CYLINDER VALVE HOSES** With finger tight drum fitting

Designed for finger tight operation on 125 lb. and 145 lb. refrigerant cylinders. Gaskets seal without wrenches.

# **FUEL OIL ASSEMBLY HOSES**

Reinforced hose designed for quick pump to nozzle connection and oil burner connections.

- · Flexible to absorb vibration and swelling while providing positive cut-off
- 4000 psi (276 bar) minimum burst and 800 psi (55 bar) maximum working pressure
- Operating temperature -20° to 180°F (-28.8° to 82.2°C)
- Minimum bend radius: 6" (152 mm)
- Made in the USA

UPC#	Length	Description
78041	12"	3/16" Female flare x 3/16" Female flare Pump to nozzle connector
78042	12"	1/4" Female flare x 1/4" Female flare Pump to nozzle connector
78112	12"	1/8" NPT Female swivel x 1/8" NPT Male Pump to nozzle connector or gauge to pump
78043	18"	3/16" Female flare x 3/16" Female flare Pump to nozzle connector
78044	18"	1/4" Female flare x 1/4" Female flare Pump to nozzle connector

Longer lengths available.

## **OIL PUMP VIBRATION ELIMINATOR**

Reinforced rubber hose helps eliminate noise and vibration when installed in a heating system.

- 3000 psi (207 bar) minimum burst, 600 psi (41 bar) maximum working pressure
- Operating temperature -20° to 180°F (-28.8° to 82.2°C)
- Minimum bend radius: 6" (152 mm)
- Made in the USA

I		
UPC#	Length	Description
78012	12"	3/8" Male flare x 1/4" NPT Male oil burner connector

UPC#	Description
19020	Replacement gasket for 1/4" and 1/2" Acme hose (10 pak)
18001	Cylinder gasket (10 pak)

UPC#	L.	Part#	Туре	Fittings	Burst pressure	Working pressure	Operating temp.	Min. bend radius
18612	12"	CVX-12	1/4" Heavy duty	1/4" Male flare x 3/4" NPS	4000 psi (276 bar)	800 psi (55 bar)	-22 to 176 (-30° to 80°C)	6" (152 mm)
18912	12"	CVY-12	3/8" Heavy duty	3/8" Male flare x 3/4" NPS	3000 psi (207 bar)	600 psi (41 bar)	-22 to 176 (-30° to 80°C)	8" (203 mm)
18072	72"	CVH-72	1/4" Original	1/4" Female flare x 3/4" NPS	2500 psi (172 bar)	500 psi (34 bar)	-20 to 180 (-28.8° to 82.2°C)	6" (152 mm)
18372	72"	CVB-72	3/8" Standard	3/8" Female flare x 3/4" NPS	3000 psi (207 bar)	600 psi (41 bar)	-20 to 200 (-28.8° to 93.3°C)	6" (152 mm)

N

VACUUM PUMP SYSTEMS

MONITORS 8. LEAK

### **HIGH PRESSURE CONTROL HOSE** For HFC, HCFC and CFC refrigerants and hydrocarbons



The YELLOW JACKET<sup>®</sup> pressure control hose is constructed of a thermoplastic polymer inner tube and cover. This new material eliminates the vibration problems that are present in copper capillary tube installations.

The higher temperature ratings of this thermoplastic to 266° F eliminate the failures caused by maximum load conditions on rubber type pressure control hoses.

Between the inner tube and the cover, the hose is reinforced with a polyester braid of high tensile strength with high modulus, giving it the ability to withstand higher pressures.

Available in any combination of 1/4" or 3/8" brass SAE flare straight or 90° angle fittings. Hex nuts are brass. Copper gaskets provide the best possible seal.

- Improved permeation characteristics. R-134a permeation tested at: 0.188 oz./ft./yr. 0.0118 lb./ft./yr 17.6 gr./m./yr.
- Results with other refrigerants will also show superior performance characteristics
- For use with most HFCs such as R-134a, R-404A, R-407A, R-407B, R-407C, R-410A and R-507, HCFC such as R-22, HC's, R290 and R600A
- Usable oil types include polyol ester, alkylbenzene and mineral oils.

### Specifications

I.D.: .156" (4.0 mm) O.D.: .325" (8.2 mm) Working pressure: 800 psi, 55 bar, 5.5 MPa Burst pressure: 4000 psi, 276 bar, 27.6 MPa Minimum temperature: -49° F (-44° C) Maximum temperature: 266° F (130° C) Minimum bend radius: 4" (102 mm)

Length*	UPC#				
(assembly)	1/4" Str. x Str.	1/4" Str. x 90°	1/4" 90° x 90°	3/8" Str. x Str.	3/8" Str. x 90°
12"	78612	78712	78812	78912	79112
18"	78618	78718	78818	78918	79118
24"	78624	78724	78824	78924	79124
30"	78630	78730	78830	78930	79130
36"	78636	78736	78836	78936	79136
48"	78648	78748	78848	78948	79148
60"	78660	78760	78860	78960	79160
72"	78672	78772	78872	78972	79172
96"	78696	78796			

\* Special lengths are readily available.



4. VACUUM PUMP SYSTEMS

GUUM AND GING HOSES

S

ö

# **STAINLESS STEEL HOSE SPECIFICATIONS**

YELLOW JACKET stainless steel assemblies are 300 series corrugated hose and braid for applications where temperature and pressure could be a problem.

With stainless steel braid wrapping a stainless steel core, all hoses on this page prevent permeation and moisture infusion. Use with all standard refrigeration oils and refrigerants, as well as the new alternative oils and refrigerants including R-123.

Applications: vacuum and charging, vibration isolation, movable components and permanent application. Not for use with NH<sub>3</sub>.

Standard and custom length assemblies are made to order. Minimum length 12."

### **QUICK COUPLER ASSEMBLY** For vacuum and charging

Oversized to increase flow and speed evacuation. Pull 25 microns and better on 36" length.

- · Brass quick coupler
- Standard 45° angle at one end on 1/4" and 3/8" (90° available)
- Straight fittings only on 1/2", 5/8" and 3/4"
- Made in the USA

Leng	gth Str. x 45° 1/4" I.D.	Str. x 45° 3/8" I.D.	Str. x Str. 1/2" I.D.	Str. x Str. 5/8" I.D.	Str. x Str. 3/4" I.D.
36	81636	81736	81836	81936	82036
48	81648	81748	81848	81948	82048
60	" 81660	81760	81860	81960	

### **SWEAT FITTING ASSEMBLY**



Female sweat fitting		Male sweat fitting		
86136	1/4" x 36"	85136	1/4" x 36"	
86236	3/8" x 36"	85236	3/8" x 36"	
86336	1/2" x 36"	85336	1/2" x 36"	
86436	5/8" x 36"	85436	5/8" x 36"	
86536	3/4" x 36"	85536	3/4" x 36"	
86636	7/8" x 36"	85636	7/8" x 36"	
86736	1-1/8" x 36"	85736	1-1/8" x 36"	
86836	1-3/8" x 36"	85836	1-3/8" x 36"	
Manufactured with straight, copper				

sweat ends.

- Male sweat to fit inside mating tube
- Female sweat to fit outside mating tube
- Made in the USA

### **GET MAXIMUM BENEFIT FROM YOUR YELLOW JACKET METAL HOSES**

Keep your hoses on the job longer and the YELLOW JACKET warranty in effect by avoiding sharp bending and twisting that causes early failure. The warranty does not cover fatigue failure. Replace gaskets in quick couplers as needed to ensure a proper sealing. **FLARE ASSEMBLY** For display cases, etc.

Temperature/pressure

correction

68°F – 1.00 200°F – .86

300°F - .80

400°F - 78

500°F – .77

800°F - .76

900°F - .74

1000°F - .70

Stainless steel hose specifications

Permanent

bend radius

1"

1-1/4"

1-1/2"

2"

2-3/4"

3-1/4

Flexing

bend radius

5.5"

6.5"

8.5'

10"

11.5

13

Max psi

working\*

1275 (88 bar)

1000 (69 bar)

1000 (69 bar)

725 (50 bar)

700 (48 bar)

550 (38 bar)

\* PSI at 68°F with a 4-to-1 safety factor. Core is T-321 SS with 300 Series SS braid.

Size

1/4"

3/8"

1/2," 5/8"

3/4"

1"

1-1/4



Stainless steel assemblies are made with a combination of Male and Female flares. Custom assemblies can be made.

### MADE IN THE USA

Fl. size	Male fl.	Male fl.	Fe. fl.
x length	x Male fl.	x Fe. fl.	x Fe. fl.
1/4" x 36"	82136	83136	84136
1/4" x 48"	82148	83148	84148
3/8" x 36"	82236	83236	84236
3/8" x 48"	82248	83248	84248
1/2" x 36"	82336	83336	84336
1/2" x 48"	82348	83348	84348
5/8" x 36"	82436	83436	84436
5/8" x 48"	82448	83448	84448
3/4" x 36"	82536	83536	84536
3/4" x 48"	82548	83548	84548

NOTE: Stainless steel hoses are made-to-order and cannot be returned.

NOTE: Custom lengths are available for all stainless steel hose assemblies on this page.

## **CO2 TEST AND CHARGING MANIFOLDS**

### Manifold and hoses designed specifically for transcritical CO<sub>2</sub> (R-744) applications.



The YELLOW JACKET<sup>®</sup> TITAN<sup>®</sup> Test and Charging Manifold for transcritical CO<sub>2</sub> systems is constructed with a forged aluminum alloy body making it lightweight for handling ease and durability. No sightglass means added safety. It features true 45° SAE flare hoses 78" in length.

- Large, easy-to-read 3-1/8" (80 mm) liquid-filled red and blue, 1% accuracy (Class 1) gauges; psi/bar
- Proven, double "O"-ring piston for reliability and long service life.
- Exclusive 100 mesh filter in-line on all flare fittings helps keep out particulate material and extends the life of the seats.
- Fourth hose to enable connection to hi/lo sides, refrigerant tank, and vacuum pump for diagnostics, evacuation and charging without switching hoses.
- 3/8" vacuum port for use with larger hose to cut evacuation time by up to 33% (all other fittings on unit are 1/4").
- Dedicated transcritical CO<sub>2</sub> hose 78" (200 cm) in length
- Designed and assembled in the USA



### Specifications

Scales:

Fittings:

LP 30 in. Hg/1500 psi (-1/+105 bar) -60° to 85°F (-52° to 30°C) HP 0/3000 psi (0/210 bar)

4-valve forged aluminum body

Precision stainless steel valve feed screws

No sight glass for added safety

Class 1, 3-1/8" (80 mm), oil-filled, pulse-free

(3) 1/4"; (1) 3/8" (vacuum application only)	()
----------------------------------------------	----

	TI (0) I I 7		
Hoses:	Three (3) black, 7	'8" (200 cm), 1/4'	' SAE fittings (45°)

Operating pressure 1740 psi (120 bar)

High pressure copper gaskets

One (1) yellow, 78" (200 cm), 3/8" SAE fittings

- Operating pressure 594 psi (41 bar)
- Neoporene built-in gaskets

UPC#	Description
45925	TITAN <sup>®</sup> CO2 Manifold with hoses (3) black and (1) yellow
45930	CO2 Tanscritical Test and Charging Manifold with Quick Couplers
UPC#	Replacement Parts
45922	CO2 78" (200 cm) black replacement hose (single)
45923	Nylon CO2 Manifold bag with handle and straps (optional)
45924	CO2 Manifold Briefcase
14579	3/8" 78" (200 cm) yellow replacement hose (single)
49193	High pressure replacement gauge
49194	Low pressure replacement gauge
79472	1/4" STR X 45° CO2 Hose 72"
79510	1/4" STR X 45° CO2 Hose 120"

For replacement parts, refer to the manual (also available at yellowjacket.com)

1. CHARGING Systems

5. VACUUM AND HARGING HOSE

7. WIRELESS AND ELECTRONIC INSTRUMENTS

9. HEATING B. LEAK INSTRUMENTS DETECTORS AND MONITORS

0. SYSTEM TOOLS